# **VERTICAL DIFFUSION CELLS**

**Hanson** 

The Hanson Vertical Diffusion Cell (VDC) is an ideal tool for the study, development, and quality control of topical preparations. Made of inert borosilicate glass, the VDC is designed for accuracy and ease of use with over thirty years of rigorous industry, university, and regulatory application and collaboration. Hanson VDCs are compatible with a number of membrane types including synthetic, animal skin, cadaver skin, and Strat-M<sup>®</sup> membranes. Hanson VDCs include individualized serial numbers and are readily available in three convenient sizes.



### FEATURES:

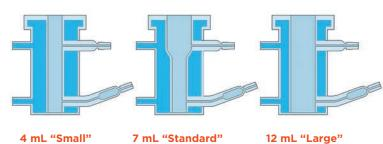
- Ideal for topical and transdermal drug delivery formulations, opthalmics, cosmetics, skin care products, and pesticides
- "Occluded" design seals the donor from air to minimize any back-diffusion from sampling
- Water jacket covers entire receptor chamber for temperature consistency
- Bubble Trap catches bubbles before they enter VDC and affect the diffusion rate
- Circulator ports provide connections to ensure cell-to-cell temperature uniformity
- Shorter sampling port reduces dead volume
- Clamp Assembly holds the cell top in place while providing even cell-top pressure
- Purchase of a Hanson VDC includes Standard Cell Top and Clamp Assembly
- Automated sampling capability with the Vision® Microette™ diffusion test system
- USP <1724> compliant

9810 Variel Avenue • Chatsworth, CA 91311 USA • TOLL FREE: 800.821.81.65 • PHONE: 818.882.7266 • FAX: 818.882.9470 • www.hansonresearch.com 99-310-044 Rev. 8-15 (1 of 2 - front) 🛛 © Hanson Research Corp | This information is subject to change without notice.



# **HANSON VDC COLORS & SIZES**

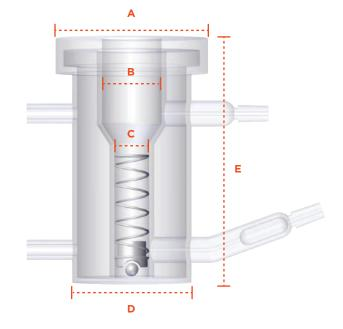
Hanson VDCs are available in the three standard sizes below in amber or clear glass, or in custom sizes upon request. The 7 mL "Standard" VDC is recommended by the US FDA for topicals.



4 mL "Small"

7 mL "Standard"

	Cell Type				
	4 mL	7 mL	12 mL		
Α	38 mm	38 mm	38 mm		
В	9 mm	15 mm	15 mm		
С	9 mm	9 mm	15 mm		
D	30 mm	30 mm	30 mm		
E	61 mm	61 mm	61 mm		



# **ORDERING INFORMATION**

For more information, please contact your local Hanson representative or email us at <a href="mailto:sales@hansonresearch.com">sales@hansonresearch.com</a>

### VERTICAL DIFFUSION CELLS (VDC)

(includes Standard Cell Top, Helix Kit, and Clamp Assembly)

58-001-451	Vertical Diffusion Cell, 9 mm orifice, 4 mL vol, "Small"
58-001-452	Vertical Diffusion Cell, 9 mm orifice, 4 mL vol, Amber, "Small"
58-001-455	Vertical Diffusion Cell, 15 mm orifice, 7 mL vol, "Standard"
58-001-456	Vertical Diffusion Cell, 15 mm orifice, 7 mL vol, Amber, "Standard"
58-001-459	Vertical Diffusion Cell, 15 mm orifice, 12 mL vol, "Large"
58-001-460	Vertical Diffusion Cell, 15 mm orifice, 12 mL vol, Amber, "Large"

### **VDC SPARE PARTS**

58-001-450	Clamp Assembly	
58-001-467	Helix Kit (for 4 mL and 7 mL VDCs)	
58-001-468	Helix Kit (for 12 mL VDCs)	
58-001-453	Vertical Diffusion Cell, 4 mL, Clear (cell only)	
58-001-454	Vertical Diffusion Cell, 4 mL, Amber (cell only)	
58-001-457	Vertical Diffusion Cell, 7 mL, Clear (cell only)	
58-001-458	Vertical Diffusion Cell, 7 mL, Amber (cell only)	
58-001-461	Vertical Diffusion Cell, 12 mL, Clear (cell only)	
58-001-462	Vertical Diffusion Cell, 12 mL, Amber (cell only)	



**OPEN CELL TOP WITH CAP** 

donor material to be used.

The Open Cell Top with Cap is easily adaptable to the Hanson


VDC. The cap can be removed between sampling time points

applying the dose. The larger donor chamber also allows more

to add or remove material. It is best used for less viscous materials because the cell top can be assembled prior to

### STANDARD CELL TOP

The Standard Cell Top is included with a Hanson VDC. It is occluded to minimize back diffusion during the sampling process. A membrane is applied to one side of the dosage wafer, and the dosage is applied to the opposite side in the donor chamber. This cell top is best used for viscous materials such as creams, ointments, and gels.



9810 Variel Avenue • Chatsworth, CA 91311 USA • TOLL FREE: 800.821.81.65 • PHONE: 818.882.7266 • FAX: 818.882.9470 • www.hansonresearch.con 99-310-044 Rev. 8-15 (2 of 2 - front) | © Hanson Research Corp | This information is subject to change without notice.



## **CUSTOM APPLICATIONS**

Novel dosage forms are being researched everyday throughout various scientific industries. Hanson Research's team of development engineers can design special cells and cell tops to accommodate custom applications such as in-situ fiber optics, non-viscous dosage forms, permeation through fingernails and toenails, iontophoresis and much more. Hanson can support your unique application.



# **ORDERING INFORMATION**

For more information, please contact your local Hanson representative or email us at sales@hansonresearch.com

### STANDARD CELL TOP SPARE PARTS

58-001-507	Cell Ring	58-001-518	Dosage Wafer, 9 mm (for 4 mL VDCs)
58-001-506	Glass Cell Disk	58-001-521	Dosage Wafer, 15 mm (for 7 mL and 12 mL VDCs)

#### **OPEN CELL TOPS**

58-001-530	Open Cell Top w/ Cap, 9 mm, Glass (2 mL capacity; for 4 mL VDCs)
58-001-548	Open Cell Top w/ Cap, 9 mm, Glass, Amber (2 mL capacity; for 4 mL VDCs)
58-001-531	Open Cell Top w/ Cap, 15 mm, Glass (6 mL capacity; for 7 mL and 12 mL VDCs)
58-001-549	Open Cell Top w/ Cap, 15 mm, Glass, Amber (6 mL capacity; for 7 mL and 12 mL VDCs)

#### SPECIAL APPLICATION CELLS & CELL TOPS

58-001-471\* Cell Top, Finger/Toe Nail Holder, 10 mm, PEEK (cell not included) 58-001-472\* Cell, Fiber Optic Diffusion, 15 mm (Fiber Optic Probe not included) 58-001-473\* Cell, Fiber Optic Diffusion, 15 mm, Amber (Fiber Optic Probe not included) 58-001-707\* Cell Top Kit, Iontophoresis, 9 mm (set/6) (for 4 mL VDCs; cell not included) Cell Top Kit, Iontophoresis, 9 mm (set/6) (for 7 mL and 12 mL VDCs; cell not included) 58-001-708\* 58-001-571 Patch Support (replaces Glass Cell Disk and Dosage Wafer to allow for air circulation at top of the patch)

\* Special Order: min order 6